IRP1-0525 5U Rackmout Solid/Vented Panel Installation



Included in this package

(1) 5U Solid/Vented Panel



(2) Ear Bracket



(6) M4 x 8 Screws



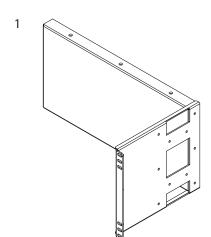
(4) #10-32 x 5/8 Screws



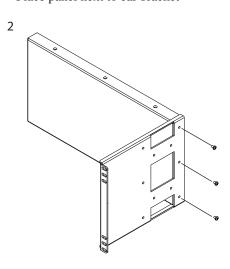
(4) #12-24 x 5/8 Screws



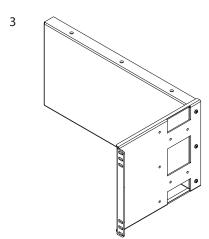
Installation Steps



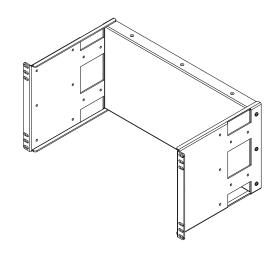
Place panel next to ear bracket



Align mounting holes on the panel with mounting holes on the ear bracket.



Use (3) M4 screw to mount ear bracket to panel



Repeat step 2 for other side.

Assembly Complete